EVANSVILLE POLICE DEPARTMENT 2024 CRIME STATISTICS





EVANSVILLE, INDIANA



SERVICE AREA

The EPD serves a population of 117,298, covering 44.6 square miles and 536 miles of city streets.

CALLS FOR SERVICE

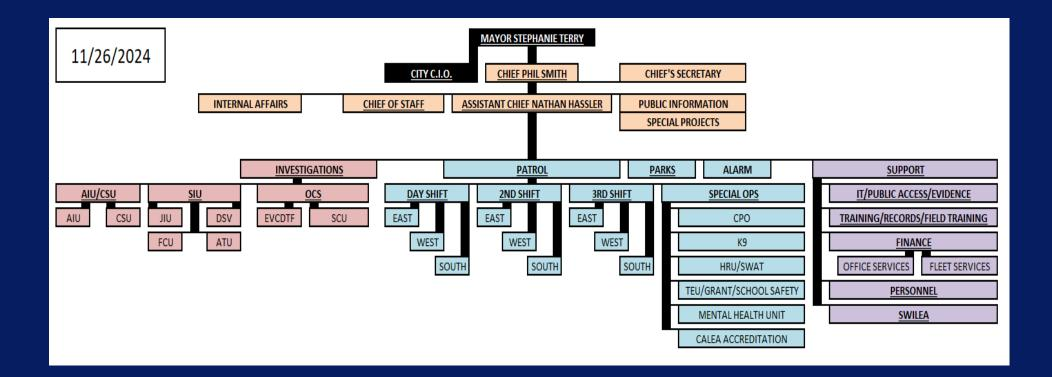
61,617

Down 2,118 calls from 2023





289 Total Personnel — 259 Sworn Officers & 30 Civilian Employees



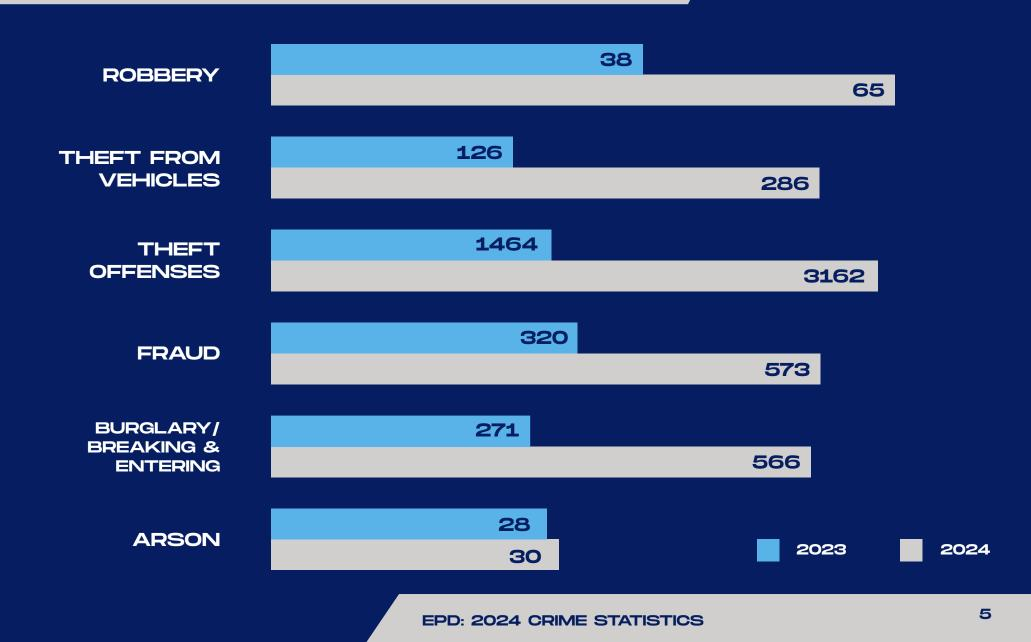
CRIMES AGAINST PERSONS





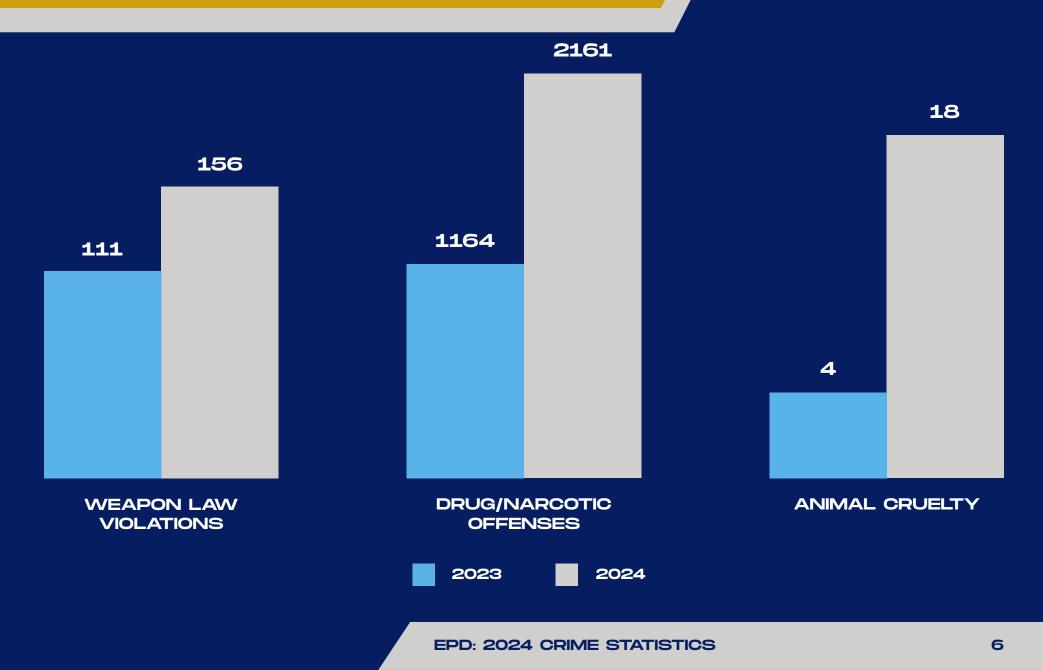


CRIMES AGAINST PROPERTY



CRIMES AGAINST SOCIETY

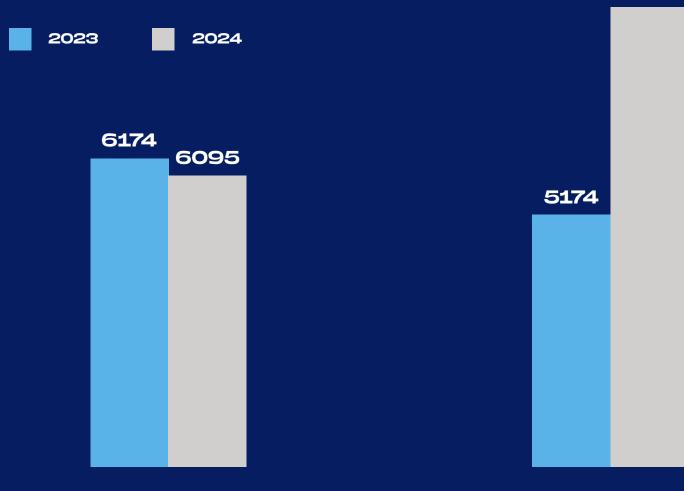






TOTAL ARRESTS & CITATIONS

9984



CUSTODIAL ARRESTS

TRAFFIC CITATIONS

FIREARMS SEIZED



2023

•••••		••••••••		•••••
•••••	••••••			•••••
••••••				••••••
•••••				•••••••
••••••				
				•••••
				•••••
				••••••
•••••				•••••
•••••	•••••••			••••••
••••••		••••••••	•••••••	•••••
••••••				•••••
••••••	•			

2024

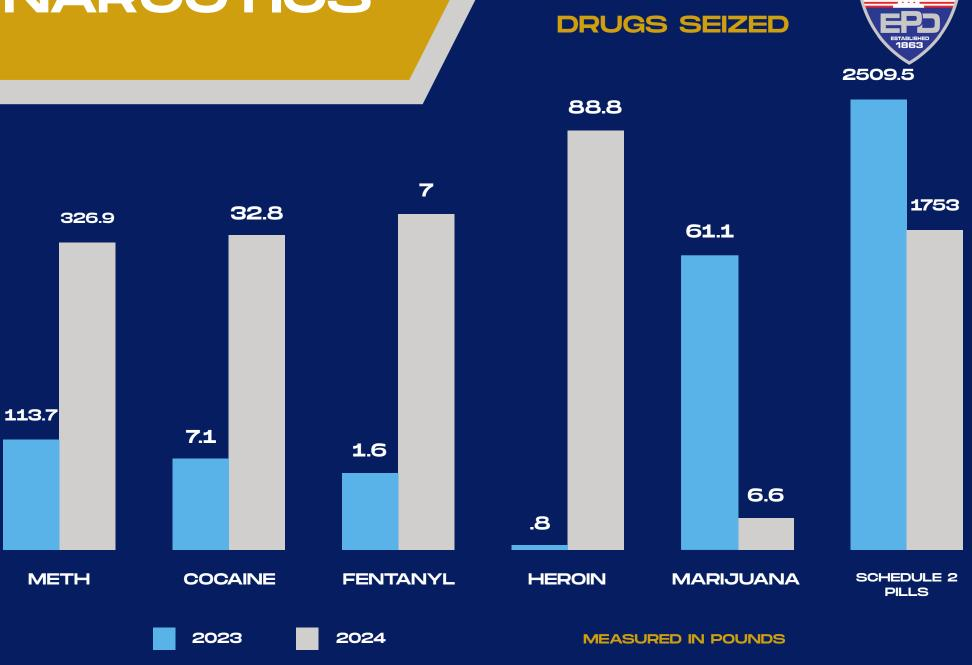
•••••	•••••	••••••••••	••••••
•••••	••••••		•••••
•••••	•••••		•••••
•••••	••••••		
•••••	••••••		
•••••	••••••		
•••••	••••••		
•••••			
•••••			
•••••			
•••••			
•••••			






FIREARMS SEIZED/RECOVERED






STREET CRIMES





TRAFFIC CRASHES





VEHICLE PURSUITS









PARKS UNIT



The Parks Unit has 6 Officers serving 46 parks.

This includes 22 recreation facilities, 1,600 acres of land, & 12 miles of paved trails.



2024


PARK PATROLS: 5349

HOMELESS OUTREACH CONTACTS:



52

K-9 APPREHENSIONS





SPECIAL OPERATIONS

4458







EPD: 2024 CRIME STATISTICS

109



TOTAL 2024 DRONE DEPLOYMENTS: 240

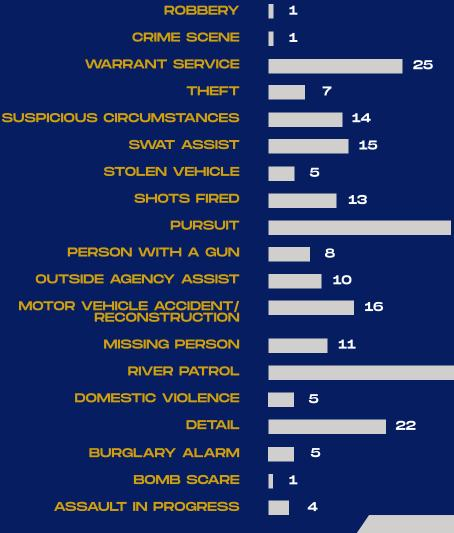
DRONES

MONTHLY DEPLOYMENTS

JAN	FEB	MAR	APR
10	38	21	20
MAY	JUN	JUL	AUG
28	21	19	27
SEPT	OCT	NOV	DEC
14	20	10	12



DEPLOYMENT TYPES



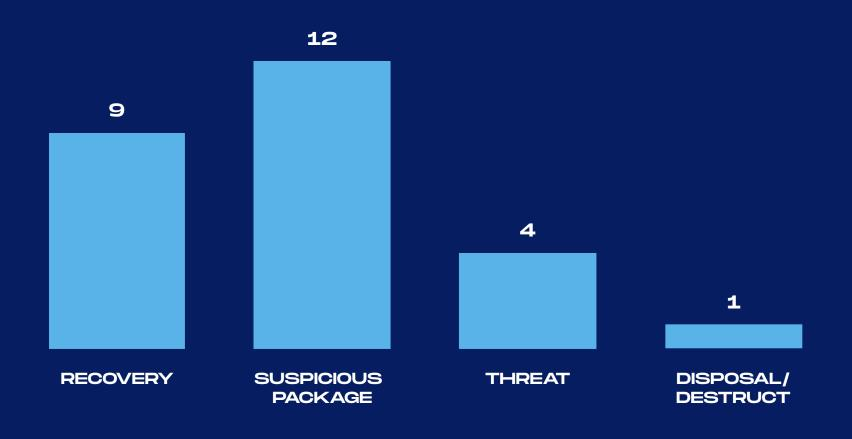
42

34





2024 BOMB SQUAD INCIDENTS & ACTIVITIES



CRIME PREVENTION UNIT





MENTAL HEALTH & HOMELESS OUTREACH



2024

389 Field Contacts with individuals experiencing homelessness.

19 Red Flag Seizures completed.

939 Crisis Intervention — Immediate/ Emergency Detentions completed.

333 Field Contacs were completed with Emotionally Disturbed Persons.